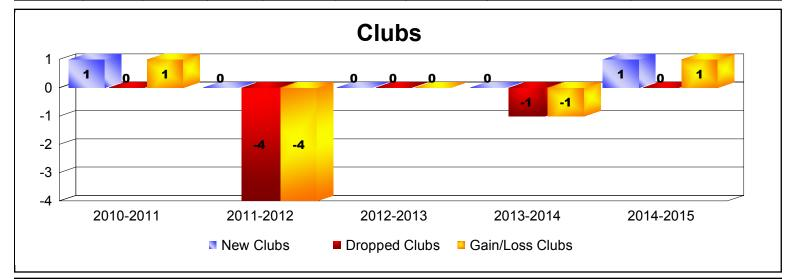
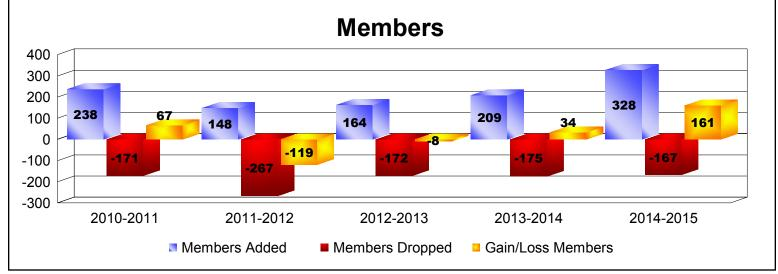
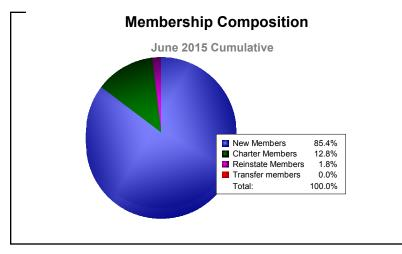
District 331 C

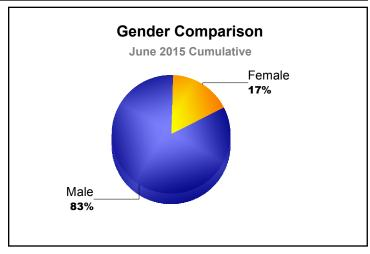
As of June 2015 Cumulative

Year	New Clubs	Dropped Clubs	Gain/ Loss Clubs	New Members	Charter Members	Reinstate Members	Transfer Members	Total Member Added	Total Members Dropped	Gain/ Loss Members
2010-2011	1	0	1	196	32	4	6	238	-171	67
2011-2012	0	-4	-4	145	0	1	2	148	-267	-119
2012-2013	0	0	0	163	0	1	0	164	-172	-8
2013-2014	0	-1	-1	207	0	1	1	209	-175	34
2014-2015	1	0	1	280	42	6	0	328	-167	161
Average	0	-1	-1	198	15	3	2	217	-190	27









MBR0065 Page 1 of 1 7/23/2015 9:09:59AM